Diaphragm Valves



DL and DS Series

- Packless, all-metal containment
- Working pressures from vacuum to 3500 psig (241 bar)
- Temperatures from -100 to 250°F (-73 to 121°C)



Features

DL Series

- DL series diaphragm valves require just one-quarter turn of the handle to actuate the valve from fully open to closed.
- Position indicator ring provides visual confirmation that the valve is fully open or closed.
- Splined handle and actuator prevent handle slippage and assure positive valve actuation.

DS Series

- DS series diaphragm valves require approximately one and one-half turns to operate from fully open to closed.
- Flow coefficient of 0.30 for high-flow requirements.

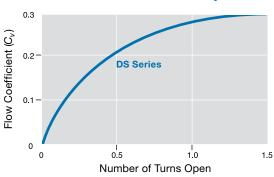
Repetitive shutoff with fully contained soft-seat stem tip VCR®, weld, gaugeable Swagelok® tube fitting, NPT, and VCO® end connections SS-DLV51 Shown

Technical Data


Series		Flow Coefficient (C _v)	Pressure Rating at 70°F (20°C)	Differential Back Pressure ^① Max at 70°F (20°C)	Temperature Rating	Internal Volume ^②
DL	0.156	0.14	3500 psig	1500 psig	–100 to 250°F	0.18 in. ³
DS	(4.0)	0.303	(241 bar)	(103 bar)	(-73 to 121°C)	max (2.9 cm ³)

- ① A 17-7 PH® spring is available to increase the rating to 2500 psig (172 bar). To order, add -PS to the ordering number. Example: SS-DLS4-PS
- 2 Determined using valves with Swagelok tube fitting end connections.
- 3 C, for 6LV-DSBW4 valve is 0.25.

Flow Coefficient at Turns Open



Materials of Construction



Component	ASTM Specification	
1 Set screw (DS series)	Alloy steel/ANSI 18.3	
2 Rotary handle (DS series)	Aluminum 6061-T6 ^① /B211	
Lever handle (DL series)	Aluminum 2024-T4 ^① /B211	
Handle center (DL series)	Sintered 316 SS	
Handle insert (DL series)	66 nylon/D4066	
Nut (DL series)	18-8 SS	
Indicator ring (DL Series)	316 SS/A240	
3 Bonnet nut ²	316 SS/A479	
4 Panel mount nut	Sintered 316 SS	
5 Bonnet	316 SS/A479	
6 Wiper ring	Glass-filled PTFE	
7 Actuator ^{③④}	416 SS/A582	
8 Actuator button ^③	Brass 360/B16	
9 Diaphragms (3)	316 SS/A240	
10 Stem		
11 Stem plug	316L SS/A479	
12 Stem container		
13 Stem insert	PCTFE/D1430	
14 Spring	316 SS/A313	
15 Gasket	PTFE-coated 316L SS/A240	
16 Guide	Electropolished 316 SS/A479	
17 Body		
Swagelok tube fitting, integral tube butt weld, tube socket/tube butt weld, and VCO end connections	316L SS/A479	
VCR and NPT end connections	316 SS or 316L SS/A479	

Material Grade/

Pressure-Temperature Ratings

Temperature	Working Pressure	
°F (°C)	psig (bar)	
-100 (-73) to 100 (37)	3500 (241)	
200 (93)	2950 (203)	
250 (121)	2800 (192)	

Wetted components listed in italics.

- ① Epoxy coated.
- ② Silver-plated threads.
- 3 Molybdenum disulfide-based lubricant.
- 4 Chrome-plated (DL series only).



Process Specifications

See Swagelok process specifications *Special Cleaning and Packaging (SC-11)*, MS-06-63, and *Ultrahigh-Purity Process Specification (SC-01)*, MS-06-61, for details on processes, process controls, and process verification.

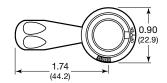
Cleaning	Assembly and Packaging	Process Designator	Process Specification	Wetted Surface Roughness (R _a)	Testing
Special cleaning with non-ozone-depleting chemicals	Performed in specially cleaned areas; valves are individually bagged	None	Special Cleaning and Packaging (SC-11)	20 µin. (0.51 µm) average, machine finished	Inboard helium leak tested to a rate of 4×10^{-9} std cm ³ /s at
Ultrahigh-purity cleaning with a continuously monitored, deionized water, ultrasonic cleaning system	Performed in ISO Class 4 work areas; valves are double bagged and vacuum sealed in cleanroom bags	Р	Ultrahigh- Purity Process Specification (SC-01)	8 μin. (0.20 μm) average, machine finished and electropolished	the seat, envelope, and all seals

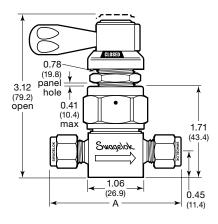
Ordering Information and Dimensions

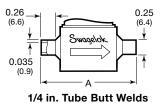
Select an ordering number.

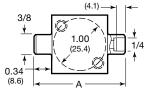
Dimensions, in inches (millimeters), are for reference only and are subject to change.

Straight Patterns



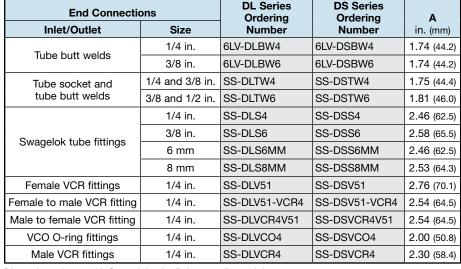




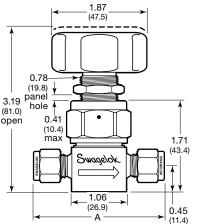


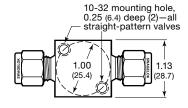
0.16

1/4 in. Tube Socket/ 3/8 in. Tube Butt Welds



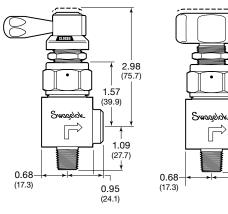
Dimensions shown with Swagelok tube fitting nuts finger-tight.





Swagelok Tube Fittings

Angle Patterns



End Connections		DL Series Ordering	DS Series Ordering	
Inlet/Outlet	Size	Number	Number	
Male/female NPT	1/4 in.	SS-DLM4F4A	SS-DSM4F4A	



3.06

1.57

(39.9)

1.09

(27.7)

0.95

Options and Accessories

Optional Stem Tip Materials

To order a valve with an optional stem tip material, insert a stem tip material designator after the series designator in the ordering number.

Stem Tip Material	Designator
PTFE	Т
Polyimide	V

Example: 6LV-DLTBW4

Stem Replacement Kit

A stem replacement kit includes a stem-tip assembly, spring, guide ring, and installation instructions.

Stem Tip Material	Stem Replacement Kit Ordering Number
PCTFE	6L-3AK-DS-KF
PTFE	6L-3AK-DS-T
Polyimide	6L-3AK-DS-VL

Diaphragm Seal Kits

A diaphragm seal kit includes three diaphragms (one set), one gasket, and installation instructions.

Ordering number: SS-3DK-DS

Oxygen Service Hazards

For more information about hazards and risks of oxygenenriched systems, see the Swagelok Oxygen System Safety technical report, MS-06-13.

⚠ To increase service life, ensure proper valve performance, and prevent leakage, apply only as much torque as is required to achieve positive shutoff in DS series valves.

Safe Product Selection

When selecting a product, the total system design must be considered to ensure safe, trouble-free performance. Function, material compatibility, adequate ratings, proper installation, operation, and maintenance are the responsibilities of the system designer and user.

Caution: Do not mix or interchange parts with those of other manufacturers.

Colored Handles

To order colored handles, add a color designator to the valve ordering number. Green is standard and requires no designator.

Handle Color	Designator
Black	-BK
Blue	-BL
Orange	-OR
Red	-RD
White	-WH
Yellow	-YW

Example: 6LV-DLBW4-RD

Ultrahigh-Purity Process Specification (SC-01)

Swagelok DL and DS series valves are processed in accordance with Swagelok Special Cleaning and Packaging (SC-11), MS-06-63, to ensure compliance with product cleanliness requirements stated in ASTM G93 Level C.

To order a DL or DS series valve with special processing in accordance with Swagelok Ultrahigh-Purity Process Specification (SC-01), MS-06-61, and with a surface finish of 8 μ in. (0.20 μ m) R_a , add **-P** to the valve ordering number.

Example: 6LV-DLBW4-P

Multiport and Elbow Valves and Monoblock Manifolds

DL and DS series valves are available in multiport and elbow configurations and monoblock manifolds; see the Swagelok Bellows- and Diaphragm-Sealed Multiport and Elbow Valves and Monoblock Manifolds catalog, MS-02-442.

Warranty Information

Swagelok products are backed by The Swagelok Limited Lifetime Warranty. For a copy, visit swagelok.com or contact your authorized Swagelok representative.