Orbital Welding System

Weld Head, Fixture Blocks, Side Plates, Plenum, and Collets



Series 5

- Is available for outside diameters ranging from 1/8 to 5/8 in. and 3 to 17.3 mm
- Provides higher output capabilities
- Offers versatility for use in a variety of industries



Series 5 Weld Head

- Is for outside weld joint diameters from 1/8 to 5/8 in. and 3 to 17.3 mm
- Offers optical speed control—no tachometer or calibration required
- Has polarized power connectors to ensure proper weld head/power supply connection
- Provides higher output capabilities:
 - Increased performance
 - Heavier-wall tubing applications.

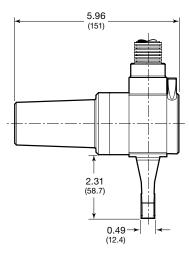
Series 5 Fixture Blocks, Side Plates, and Plenum

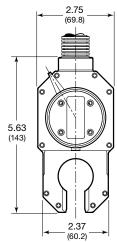
- Design offers improved productivity from the ability to set up one fixture while welding with another fixture.
- Modular design provides multiple fixture combinations.
- Alignment adjustment compensates for varying component tolerances.
- Fixture block includes centering gauge.

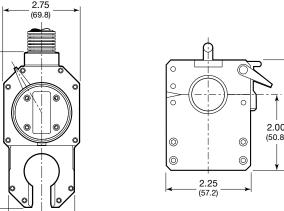
Ordering Information and Dimensions

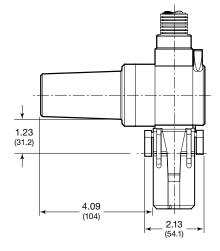
Dimensions, in inches (millimeters), are for reference only and are subject to change.

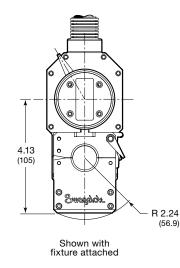
Weld Head



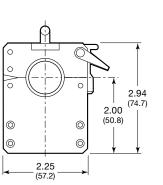


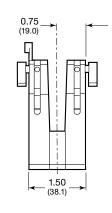




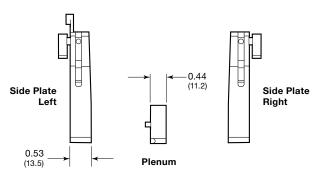


Fixture Block





Fixture Side Plates and Plenum



Description	Cable Length ft (m)	Ordering Number
Weld head (includes	15 (4.6)	SWS-5H-D-15
arc gap gauge, tool package, and	35 (10.7)	SWS-5H-D-35
tungsten electrodes)	50 (15.2)	SWS-5H-D-50

Cables attach directly to the Swagelok® M200 power supply. For Swagelok M100 and earlier power supply models, an adapter is required. Ordering number: SWS-M100-WH-ADPTR



Description	Ordering Number
Fixture block	CWS-5TFB
Fixture side plate—left	CWS-5TSPL
Fixture side plate—right	CWS-5TSPR
Plenum	CWS-5PLFN



Tube Collets

- Are removeable to allow for easy size changes
- Hold components rigidly during welding
- Unique universal collet design holds components with a ± 0.005 in. (0.13 mm) tube outside diameter variation.



Ordering Information and Dimensions

Two collet halves are required per side plate.

Fractional

Collet Size in.	Collet Half Ordering Number	
1/8	CWS-5UCI-02	
3/16	CWS-5UCI-03	
1/4	CWS-5UCI-04	
5/16	CWS-5UCI-05	
3/8	CWS-5UCI-06	
1/2	CWS-5UCI-08	
9/16	CWS-5UCI-09	
5/8	CWS-5UCI-10	

Metric

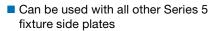
Collet Size mm	Collet Half Ordering Number
3	CWS-5UCI-03MM
4	CWS-5UCI-04MM
5	CWS-5UCI-05MM
6	CWS-5UCI-06MM
8	CWS-5UCI-08MM
9	CWS-5UCI-09MM
10	CWS-5UCI-10MM
11	CWS-5UCI-11MM
12	CWS-5UCI-12MM
14	CWS-5UCI-14MM
15	CWS-5UCI-15MM
16	CWS-5UCI-16MM
17.3	SWS-5UCI-17.3MM

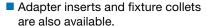
Options and Accessories

Special-Purpose Fixture Side Plates and Adapter Inserts

Fitting Side Plate 1

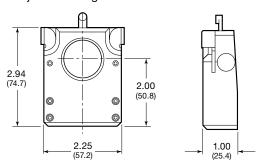
Fitting side plate 1 is for use with 1/4 in. Swagelok VCR® and VCO® fittings with captured male or female nuts and weld extension lengths of less than 0.75 in. (19.0 mm). A centering gauge must be used with this fitting side plate.





Ordering Information and Dimensions

Dimensions, in inches (millimeters), are for reference only and are subject to change.



Description	Ordering Number
Fitting side plate 1	CWS-5FSP1

Adapter Inserts for Use with Fitting Side Plate 1

Adapter inserts are used to hold and accurately align the fittings and protect the sealing surfaces during welding.

Fitting	Maximum Overall Length in. (mm)	Ordering Number
1/4 in. VCR gland with captured male nut	1.12 (28.4)	CWS-5MBVCO-04
1/4 in. VCR gland with captured female nut	0.72 (18.2)	CWS-5FVCR-04
1/4 in. VCO gland with captured female nut	0.77 (19.6)	CWS-5FBVCO-04

Fixture Collets for Use with Fitting Side Plate 1

The fixture collets hold adapter inserts. Two collets are required for each insert.

Ordering Number
CWS-5UFCI95

Tube Collets for Use with Fitting Side Plate 1 See page 4.



Special-Purpose Fixture Side Plates and Adapter Inserts

Fitting Side Plate 1-EX

Fitting side plate 1-EX is for use with 1/2 in. Swagelok VCR fittings with captured male or female nuts.

- Can be used with all other Series 5 fixture side plates
- Adapter inserts and fixture collets, which enable use with 1/4 in. VCO and VCR fittings with captured male or female nuts, are also available.



Shown with adapter insert, available separately.

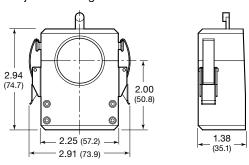
Adapter Inserts for Use with Fitting Side Plate 1-EX

Adapter inserts are used to hold and accurately align the fittings and protect the sealing surfaces during welding.

Fitting	Maximum Overall Length in. (mm)	Ordering Number
1/2 in. VCR gland with captured male nut	1.79 (45.5)	SWS-5MVCR-08
1/2 in. VCR gland with captured female nut	1.12 (28.4)	SWS-5FVCR-08

Ordering Information and Dimensions

Dimensions, in inches (millimeters), are for reference only and are subject to change.



Description	Ordering Number
Fitting side plate 1-EX	SWS-5FSP1-EX

Fixture Collets for Use with Fitting Side Plate 1-EX

The fixture collets hold adapter inserts (shown on page 3) used for 1/4 in. and smaller VCO and VCR fittings. Two collets are required for each insert.

Description	Ordering Number
Fixture collet	SWS-5UFCI-EX95

Fitting Side Plate 2

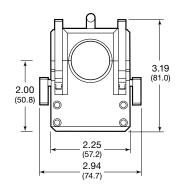
Fitting side plate 2 is for use with Swagelok Micro-Fit® fittings and tubing. A centering gauge must be used with this fitting side plate.

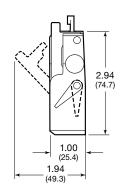
- Can be used with all other Series 5 fixture side plates
- Tube collets are also available.



Ordering Information and Dimensions

Dimensions, in inches (millimeters), are for reference only and are subject to change.





Description	Ordering Number
Fitting side plate 2	CWS-5FSP2

Micro-Fit Fitting Collets for Use with Fitting Side Plate 2

Micro-Fit Fitting Sizes	Collet Half Ordering Number
1/8 in., 1/4 in., 6 mm	CWS-5MWCI-04
3/8 in., 8 mm, 10 mm	CWS-5MWCI-06
1/2 in., 12 mm	CWS-5MWCI-08

Tube Collets for Use with Fitting Side Plates 1 and 2

Tube collets eliminate the need to change fixture blocks/side plates.

To order tube collets for fitting side plates 1 and 2, select an ordering number.



Fractional

Collet Size in.	Collet Half Ordering Number
1/8	CWS-5UFCI-02
1/4	CWS-5UFCI-04
3/8	CWS-5UFCI-06
1/2	CWS-5UFCI-08
5/8	CWS-5UFCI-10

Metric

Collet Size mm	Collet Half Ordering Number
3	CWS-5UFCI-03MM
6	CWS-5UFCI-06MM
8	CWS-5UFCI-08MM
10	CWS-5UFCI-10MM
12	CWS-5UFCI-12MM



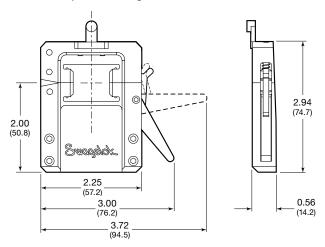
Special-Purpose Fixture Side Plates and Adapter Inserts

Fitting Side Plate 3

Fitting side plate 3, which simplifies the fixturing and welding of components with a 1/2 in. (12.7 mm) tangent/ tube extension, can be used with either the standard or extended plenum. The unique colleting system eliminates the need for tools since collets snap in and out of place.

Ordering Information and Dimensions

Dimensions, in inches (millimeters), are for reference only and are subject to change.



Description	Ordering Number
Fitting side plate 3—left	SWS-5FSP3L
Fitting side plate 3-right	SWS-5FSP3R



Tube Collets for Use with Fitting Side Plate 3

To order tube collets for fitting side plate 3, select an ordering number.



Fractional

Collet Size in.	Collet Half Ordering Number
1/8	SWS-5F3UCI-02
1/4	SWS-5F3UCI-04
3/8	SWS-5F3UCI-06
1/2	SWS-5F3UCI-08

Metric

Collet Size mm	Collet Half Ordering Number
3	SWS-5F3UCI-03MM
6	SWS-5UF3CI-06MM
8	SWS-5UF3CI-08MM
12	SWS-5F3UCI-12MM

Valve Side Plate

The valve side plate is used to hold Swagelok BN, DL, DP, DS, and HB (manual actuator only) series valve bodies with 1/4 in., 3/8 in., and 6 mm tube butt weld end connections.

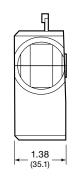
The valve side plate can hold valves, completely assembled, to maintain product cleanliness, or disassembled. It can be used

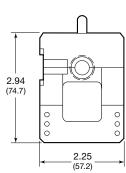


with other Series 5 fixture side plates and is available in both a left and right option for greater configuration flexibility and for welding valve-to-valve.

Ordering Information and Dimensions

Dimensions, in inches (millimeters), are for reference only and are subject to change.





End Connection	Ordering Number	
Size	Left	Right
1/4 in.	SWS-5FSP4L-04	SWS-5FSP4R-04
3/8 in.	SWS-5FSP4L-06	SWS-5FSP4R-06
6 mm	SWS-5FSP4L-6MM	SWS-5FSP4R-6MM



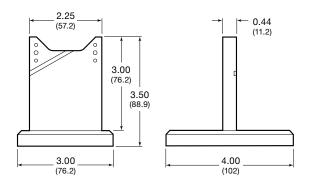
Extended Plenum

The extended plenum is designed to work with all combinations of Series 5 side plates and fixture blocks. The extended plenum can be secured in a bench-top vise. The plenum stand allows the assembly to be secured to a workbench. In both cases, the extended plenum provides maximum support for fixturing, holding, and welding large and heavy components.



Ordering Information and Dimensions


Dimensions, in inches (millimeters), are for reference only and are subject to change.



Description	Ordering Number
Extended plenum only	SWS-5PLEN-EXT
Extended plenum with stand	SWS-5PLEN-STAND

Tungsten Electrodes

Swagelok electrodes, available in packages of ten, provide consistent, repeatable welds. Electrodes consist of 2 % ceriated tungsten, axially ground to rigid specifications.



Weld C Nominal C Diamo	Outside	Electrode Diameter (D)	Electrode Length (L)	Ordering
in.	mm	in. (mm)	in. (mm)	Number
1/8, 3/16	3		0.705 (17.9)	CWS-C.040705-P
1/4, 5/16	6, 8		0.605 (15.4)	CWS-C.040605-P
3/8, 1/2	10, 12	0.040 (1)	0.555 (14.1)	CWS-C.040555-P
5/8	14, 15		0.450 (11.4)	CWS-C.040450-P
	16, 17.3		0.405 (10.3)	CWS-C.040405-P

Weld Head Extension Cables

Swagelok weld head extension cables enable weld head operation away from the M200 power supply, up to a total cable length of 200 ft (61 m).

See the Swagelok Series 5 Weld Head User's Manual, MS-13-203, for information on weld head performance

with optional weld head extension cables.

Extension Cable ft (m)	Ordering Number
35 (10.7)	SWS-WHEC-D-35
50 (15.2)	SWS-WHEC-D-50

Weld Head Adapter Cable

The weld head adapter cable allows connection from earlier Swagelok 5H-C model weld heads to the Swagelok M200 power supply.



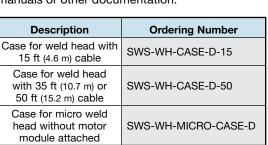
Ordering number: SWS-M200-WH-ADPTR



Weld Head Cases

Heavy-duty, custom plastic cases are available for secure transport and storage of Swagelok weld heads.

Cases include an insert for collets, accessories, or tools and a lid organizer with multiple storage or filing areas for user's manuals or other documentation.





Additional Products

Swagelok Welding System

For orbital welding equipment and accessories see the *Swagelok Welding System M200 Power* Supply catalog, MS-02-342.

Tube Facing Tools

For information on tools for facing tubing up to 4 1/2 in. and 114.3 mm, OD, see the Swagelok *Tube Facing Tools—TF16, TF24, TF40, and TF72 Series* catalog, MS-02-426.

Tube Cutting Tool

For information on tools for cutting tubing up to 4 1/2 in. and 120 mm OD, see the Swagelok *Tube Cutting Tool—TC Series* catalog, MS-02-427.









Safe Product Selection

When selecting a product, the total system design must be considered to ensure safe, trouble-free performance. Function, material compatibility, adequate ratings, proper installation, operation, and maintenance are the responsibilities of the system designer and user.

Caution: Do not mix or interchange parts with those of other manufacturers.

Warranty Information

Swagelok products are backed by The Swagelok Limited Lifetime Warranty. For a copy, visit swagelok.com or contact your authorized Swagelok representative.