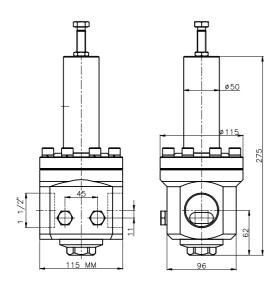
## **HIGH FLOW PRESSURE REGULATOR RS(H)15**

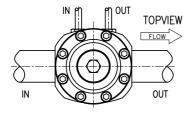
## **HIGH ACCURACY • BALANCED VALVE**

For medium and high pressures





### **PORTING STYLE**



#### **MAIN FEATURES**

- ss 316L
- diaphragm or piston sensing
- balanced valve
- high flow
- Cv 7.3
- bubble tight shut-off
- shell design according to EN 12516
- delivery according to PED

#### **CHARACTERISTICS**

Inlet pressure : 70 bar, 400 bar

Outlet ranges:

Diaphragm sensing
 Piston sensing
 Seat diameter
 Cv (Kv)
 0 - 250 bar
 19 mm
 7.3 (6.3)

Materials:

Body & Trim : ss 316LSpringhousing : ss 316L

Seat insert: RS15: elastomer: RSH15: pctfe, peek

• Seals & Diaphragm : elastomer

Connections:

• Line : 1½" bspp, npt

flanges to DIN / ANSI

B16.5

• Gaugeports : 2x 1/4" npt

Weight : 10 kg (without flanges)
Temperature range : -20°C to +80°C \*

#### **CLEANING**

This regulator is ultrasonically cleaned and degreased. Oxygen cleaning based on

ASTM-G93 Level C / CGA 4.1 is optional.

Do not use teflon tape or anaerobic sealing compounds on the bspp threads.

\* Actual range depends on choice of seat- and seal material.



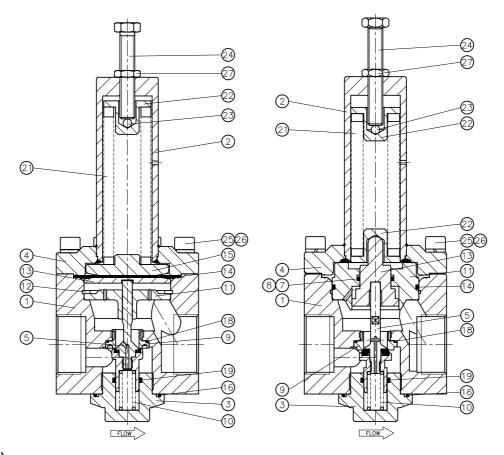
Swagelok regulators are not "Safety Accessories" as defined in the Pressure Equipment Directive 97/23/EC:



Do not use the regulator as a shut off device.







# **GAUGEPORT(S)**





Only one gauge Ø63 fits directly into the body.

# ORDERING INFORMATION

RSH	B15		- 02	- 4	- N	N	K
series / inlet	connection	flange facing*	material	outlet range	o-rings	diaphragm	seat
RS = 70 bar RSH = 400 bar*  * Downstream side 250 bar design pressure	B15 = 1½" bspp N15 = 1½" npt ansi flanges FA15A = 1½" Class 150 FA15B = 1½" Class 300 FA15C = 1½" Class 600 FA15E = 1½" Class 1500 FA15F = 1½" Class 2500 din flanges FD15M = DN40 PN16 FD15N = DN40 PN40 FD15P = DN40 PN64 FD15R = DN40 PN250 FD15S = DN40 PN400	(if flanges are ordered) 1 = raised face smooth 3 = RTJ	<b>02</b> = ss316L	RS: diaphragm sensing: 1 = 0 - 3 bar 2 = 0 - 5 bar 3 = 0 - 10 bar 4 = 0 - 20 bar piston sensing: 5 = 0 - 40 bar  RSH: diaphragm sensing: 1 = 0 - 3 bar 2 = 0 - 5 bar 3 = 0 - 10 bar 4 = 0 - 20 bar piston sensing: 5 = 0 - 40 bar 6 = 0 - 100 bar 7 = 0 - 180 bar 8 = 0 - 250 bar	N = nitrile E = epdm V = viton	N = nitrile E = epdm V = viton Piston o-rings N = nitrile E = epdm V = viton	RS: N = nitrile E = epdm V = viton RSH: K = pctfe P = peek

Red text identifies an example ordering number.

Safe Product Selection

When selecting a product, the total system design must be considered to ensure safe, trouble-free performance. Function, material compatibility, adequate ratings, proper installation, operation, and maintenance are the responsibilities of the system designer and user.

RHPS, Swagelok—TM Swagelok Company © 2010 Swagelok Company Printed in U.S.A., OM June 2010, R0 MS-02-386-E

