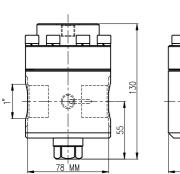
DOMELOADED PRESSURE REGULATOR RD(H)8

GASES • LIQUIDS • ACIDS • OILS



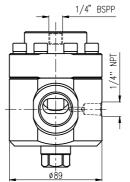
MAIN FEATURES

- ss 316L
- balanced valve
- Cv 2.07
- bubble tight shut-off
- diaphragm sensing
- 1/4" npt outlet gaugeport
- choice of o-ring materials
- shell design according to EN 12516
- delivery according to PED



PORTING STYLE

OUT



TOPVIEW

FLOW

OUT

CHARACTERISTICS

Inlet pressure: 70 bar, 400 bar

Outlet ranges : 0 - 70 bar, 0 - 400 bar

Ratio dome /

outletpressur: 1:1

е

Seat : 10 mm

diameter

Cv (Kv) : 2.07 (1.79)

Materials:

• Body & : ss 316L

Trim

• Dome : ss 316L

• Seat insert : RD8: elastomer

RDH8: pctfe, peek

• Seals : elastomer

Connections:

• Line : 1" bspp,

flanges to DIN / ANSI B16.5

Dome: ¼" bsppOutlet: ¼" npt

gauge

Weight : 4 kg (without flanges)
Temperature : -20°C to +80 °C *

range

CLEANING

This regulator is ultrasonically cleaned and degreased. Oxygen cleaning based on

ASTM-G93 Level C / CGA 4.1 is optional.

Do not use teflon tape or anaerobic sealing compounds on the bspp threads.

*Actual range depends on choice of seat-and seal material.



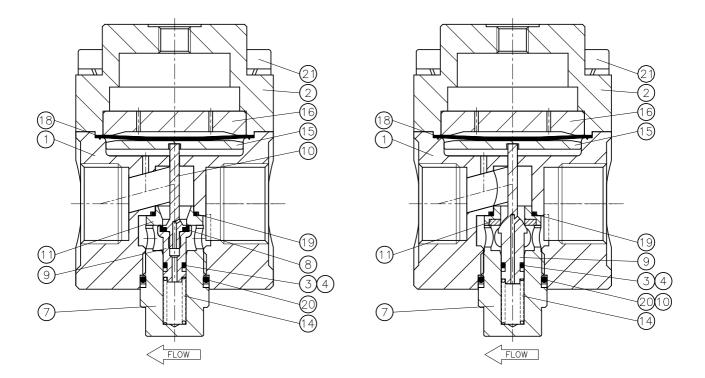
Swagelok regulators are not "Safety Accessories" as defined in the Pressure Equipment Directive 97/23/EC:



Do not use the regulator as a shut off device.

RHPS Series





GAUGEPORT(S)



options:



GN2 (not in combination with flanges)





(not in combination with flanges)

ORDERING INFORMATION example: RDHB8-02-NNK

example: RDHB8-U2-NNK							
RDH	B8		- 02	- N	N	K	
series / inlet	connection	flange facing*	material	o-rings	diaphragm	seat	options
	B8 = 1" bspp N8 = 1" npt ansi flanges FA8A = 1" class 150 FA8B = 1" class 300 FA8C = 1" class 600 FA8F = 1" class 1500 FA8F = 1" class 2500 din flanges FD8M = DN25 PN16 FD8N = DN25 PN40 FD8P = DN25 PN250 FD8S = DN25 PN400	(if flanges are ordered) 1 = raised face smooth 3 = RTJ	02 = ss316L	N = nitrile E = epdm V = viton	N = nitrile E = epdm V = viton	RD: N = nitrile E = epdm V = viton RDH: K = pctfe P = peek	G* = gauge port PR = pilot regulator * see gauge port options

Red text identifies an example ordering number.

Safe Product Selection

When selecting a product, the total system design must be considered to ensure safe, trouble-free performance. Function, material compatibility, adequate ratings, proper installation, operation, and maintenance are the responsibilities of the system designer and user.

RHPS, Swagelok—TM Swagelok Company © 2010 Swagelok Company Printed in U.S.A., OM June 2010, R0 MS-02-394-E



