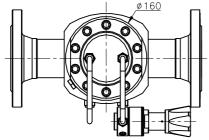
21/2" PILOT-OPERATED PRESSURE REGULATOR RD(H)F25

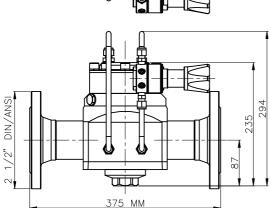
2- PATH CONTROL



MAIN FEATURES

- ss 316L
- balanced valve
- integral pilot regulator
- 2-path control
- diaphragm sensing
- Cv 21
- bubble tight shut-off
- large dome for improved stability
- shell design according to EN 12516
- delivery according to PED





CHARACTERISTICS

Inlet pressure: : RDF25 : 70 bar

> : RDHF25 : 280 bar : RDF25 : 0 - 70 bar

Outlet ranges: : RDHF25 : 0 - 200 bar

Ratio dome /

outletpressure : 1:1 Seat diameter : 32 mm Cv (Kv) : 21 (18)

Materials:

Body, Dome, Trim : ss 316L

: RDF25: elastomer Seat insert : RDHF25: pctfe, peek

 Seals, Diaphragm : elastomer

Dependency : 0,8 % of inlet pressure

Connections:

• Line : flanges to DIN/ANSI B16.5

Weight : 40 kg

(with 21/2" 150# flanges)

Temperature range : -20°C to + 80°C

IMPROVED PERFORMANCE

To enhance the performance we advise to use:

• an external feedback (when P2 ≤ 20 bar)

CLEANING

This regulator is ultrasonically cleaned and degreased. Oxygen cleaning based on ASTM-G93 Level C / CGA 4.1 is optional.

INSTALLATION

This regulator is always equipped with a pilot regulator.



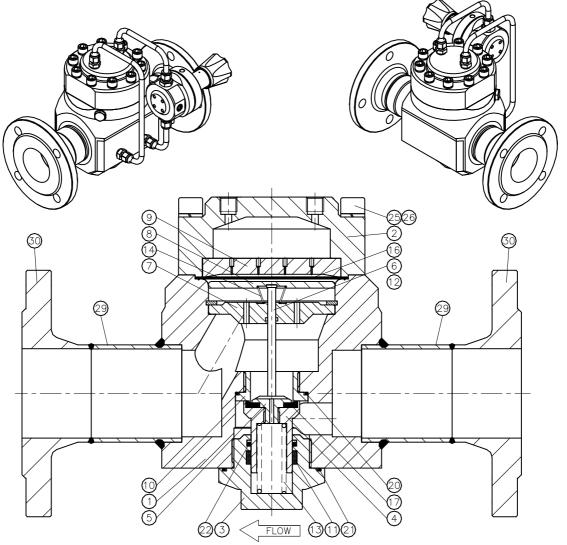
Swagelok regulators are not "Safety Accessories" as defined in the Pressure Equipment Directive 97/23/EC:



Do not use the regulator as a shut off device.

RHPS Series





GAUGEPORTS

If gauges are required use gaugeport(s) of pilotregulator.

ORDERING INFORMATION

example: RDFA25A1-02-0NNN-EF

RD	FA25A	1	- 02	- 0	N	N	N	- EF
series / inlet	connection	flange facing*	material	outlet range	o-rings	diaphragm	seat	options
RDH = 280 bar	ansi flanges FA25A = 2½" class 150 FA25B = 2½" class 300 FA25C = 2½" class 1500 FA25E = 2½" class 1500 FA25F = 2½" class 2500 din flanges FD25M = DN65 PN16 FD25M = DN65 PN40 FD25P = DN65 PN40 FD25P = DN65 PN250 FD25R = DN65 PN250 FD25S = DN65 PN400	(if flanges are ordered) 1 = raised face smooth 3 = RTJ	02 = ss316L	RD: 0 = 0 - 3 bar 1 = 0 - 9 bar 2 = 0 - 20 bar 3 = 0 - 70 bar RDH: 4 = 0 - 10 bar 5 = 0 - 25 bar 6 = 0 - 100 bar 7 = 0 - 175 bar 8 = 0 - 200 bar	N = nitrile E = epdm V = viton	N = nitrile E = epdm V = viton	RD: N = nitrile E = epdm V = viton RDH: K = pctfe P = peek	EF = external feedback

Red text identifies an example ordering number.

Safe Product Selection

When selecting a product, the total system design must be considered to ensure safe, trouble-free performance. Function, material compatibility, adequate ratings, proper installation, operation, and maintenance are the responsibilities of the system designer and user.

RHPS, Swagelok—TM Swagelok Company © 2010 Swagelok Company Printed in U.S.A., OM June 2010, R0 MS-02-398-E



