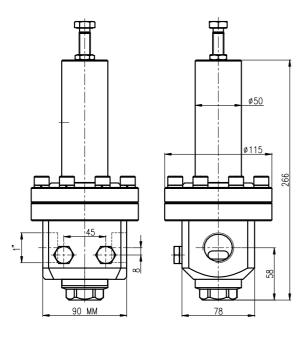
SPRINGLOADED BACKPRESSURE REGULATOR BS(H)10

GASES • LIQUIDS • ACIDS • OIL



MAIN FEATURES

- ss 316L
- balanced valve
- high flow capacity
- Cv 3.84
- leak tight shut-off
- · diaphragm or piston sensing
- shell design according to EN 12516
- delivery according to PED



PORTING STYLE

TOPVIEW

FLOW

CHARACTERISTICS

Max. pressure : 70 bar, 250 bar

Set pressure

diaphragm
 piston sensing
 Seat diameter
 Cv (Kv)
 0 - 20 bar
 20 - 250 bar
 14 mm
 3.84 (3.28)

Materials:

Body & Trim : ss 316L

• Seat insert : BS10: elastomer BSH10: pctfe, peek

Ботто. рс

• Seals, diaphragm : elastomer

Connections:

• Line : 1" bspp, npt

flanges to DIN/ANSI B16.5

• Gauge ports : 2x 1/4" npt

Weight : 7,6 kg (without flanges)

Temperature range : -20 to + 80°C *

CLEANING

This regulator is ultrasonically cleaned and degreased.

Oxygen cleaning based on

ASTM-G93 Level C / CGA 4.1 is optional.

Do not use teflon tape or anaerobic sealing compounds on the bspp threads.

This is not a safety valve!

* Actual range depends on choice of seatand seal material.



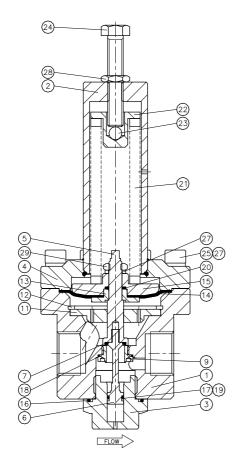
Swagelok regulators are not "Safety Accessories" as defined in the Pressure Equipment Directive 97/23/EC:

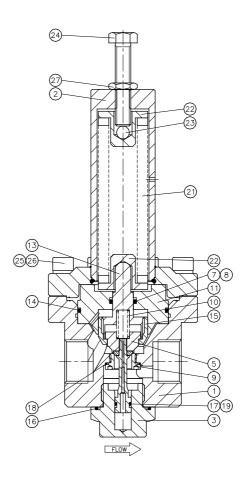


Do not use the regulator as a shut off device.



OUT





GAUGEPORT(S) standard:



Only one gauge Ø63 fits directly into the body.

ORDERING INFORMATION example: BSHB10-02-5-NNK

BSH	B10		- 02	- 5	- N	N	K
Series / inlet	connection	flange facing*	material	set pressure range	o-rings	diaphragm	seat
BS = 70 bar BSH = 250 bar	B10 = 1" bspp N10 = 1" npt ansi flanges FA10A = 1" Class 150 FA10B = 1" Class 300 FA10E = 1" Class 600 FA10F = 1" Class 2500 din flanges FD10M = DN25 PN16 FD10N = DN25 PN40 FD10P = DN25 PN64 FD10R = DN25 PN250 FD10S = DN25 PN400	(if flanges are ordered) 1 = raised face smooth 3 = RJT	02 = ss316L	BS: diaphragm sensing: 1 = 0 - 3 bar 2 = 0 - 5 bar 3 = 0 - 10 bar 4 = 0 - 20 bar piston sensing: 5 = 0 - 40 bar BSH: diaphragm sensing: 1 = 0 - 3 bar 2 = 0 - 5 bar 3 = 0 - 10 bar 4 = 0 - 20 bar piston sensing: 5 = 0 - 40 bar 6 = 0 - 100 bar 7 = 0 - 180 bar 8 = 0 - 250 bar	N = nitrile E = epdm V = viton	N = nitrile E = epdm V = viton piston o-rings: N = nitrile E = epdm V = viton	diaphragm sensing: N = nitrile E = epdm V = viton piston sensing: K = pctfe P = peek

Red text identifies an example ordering number

Safe Product Selection

When selecting a product, the total system design must be considered to ensure safe, trouble-free performance. Function, material compatibility, adequate ratings, proper installation, operation, and maintenance are the responsibilities of the system designer and user.

RHPS, Swagelok—TM Swagelok Company © 2010 Swagelok Company Printed in U.S.A., OM June 2010, R0 MS-02-409-E

